



Can Your HR Reporting Tool **Do This?**

NRECA's Answer to HR Custom Reporting Needs









Presentation Objectives

- As a result of this presentation, you will have an understanding of:
 - How to leverage BI Discoverer for custom HR reports with NoetixViews
 - Efficiency of buy vs. build
 - End-user ease of use
 - Lessons learned from implementation & upgrade of this solution







Presenter

- Rosanna Stankavage is the Director, Compensation, Benefits & HR Systems at the National Rural Electric Cooperative Association (NRECA).
- Over seven years hands-on experience using Oracle HRMS with Discoverer on 11.0.3, 11.5.7 and 11.5.10







Agenda

- Background
- The Problem
- NRECA's Solution
- Benefits to NRECA
- Report and View Samples
- Lessons Learned
- Questions









Background

- Oracle 11.0.3 implementation/11.5.7 and 11.5.10 upgrades
- Discoverer 4.x to BI Discoverer 10g
- NRECA did not adequately anticipate reporting needs or cost of developing views and reports





The Problem

- Oracle seeded reports did not meet our business needs
- Oracle database structure is complex
- Table views not useful without joins and joins not easy to define
- HR needed to have data from multiple tables/views accessible for individual reports







The Problem

- Cost and Time constraints
- Wanted minimal on-going IT support
- Flexibility and ability for complex reporting by end-user necessary
- Needed a solution that would be able to accommodate our future functionality growth or business changes





NRECA's Solution

- We had Discoverer and planned to use it as our main reporting tool
- We purchased NoetixViews for Human Resources
- Views and Joins pre-built
 - HR able to access most relevant combinations of employee data without having to export and combine in another application







NRECA's Solution

- Trained Functional "super users" and IT staff
- "Super users" trained department end-users
- HR "super users" define most reports through Discoverer for department use
- Once defined, HR end-users run reports as need dictates





- NoetixViews were easy to Implement with Discoverer
 - Installation process was fast
 - Installation read and identified our set-up, configuration, and defined flexfields
- Easy to maintain
 - Changes to configuration and most value sets are detected as they happen
 - Views can be regenerated for changes that are not detected automatically







- Less expensive than writing custom reports and views
 - Estimated savings of \$3000 to \$5000 per custom report we would have needed to define
 - Additional implementation time and expense saved by not having to cobble together Oracle views





- Audit of Set-ups during Implementation
 - Job definitions (FLSA categories, EEO-1 Codes, etc.)
 - Position definitions (correct jobs, grades and organizations)
 - Element definitions
 - Assignment & Person Information
 - Application Lookups





- Freedom (!) from IT programming support for almost all ad hoc reporting
- Help Files generated based on NRECA's configuration
 - View descriptions
 - Detailed column definitions
 - Sample questions
 - Related Views







Sample – View Description

🤣 NoetixViews Help, Noetix Corporation	
<u>File Edit Bookmark Options H</u> elp	
Contents Index Back Print Noetix	
Noetix Views [®] HR_Emp_Asg_Details View Description	
Columns See Also Examples	
HR Basic - Employee Assignment Detail Information	
This confidential view returns current employee assignment details including job, position, location grade, organization, people group and supervisor assignments. In addition, assignment status cost (center) allocation, standard working hours and conditions, performance and salary review schedule, and probation information may be selected. Additional assignment and personal details are available, as well as an indication whether the employee is a manager or director. Date of birth, date of hire and assignment effective start and end dates are also included. Because employees may have multiple assignments, multiple current records may be returne per employee. However, the primary assignment is indicated. Results returned by this view m be sorted by Employee Name or Number, Cost Allocation, Job, Grade, Position, Location, Organization, Employment Category, (GRE) Government Reporting (legal) entity or Supervisor	s, v d ay
Note: U.S. reporting information related to EEO and FLSA requirements is contained in this view. The restrict results of your query to retrieve the primary assignment only, you may use Primary_Flags "Y". This view returns results for a specific business group only. Security may be activated for the view by following the Oracle HRMS security profile model. Security profiles may be setup base on employee or applicant person types, as well as position, organization or payroll assignment (For further information, please see the Noetix Views Installation Guide).	g = nis ed
Business Group: NRECA	-







Sample – Column/Join List

🔗 NoetixViews Help, Noetix Corporation	- 🗆 ×			
Eile Edit Bookmark Options Help				
Contents Index Back Print Noetix				
Noetix Views [®]				
HR_Emp_Asg_Details Column List Help				
Posd\$Position Position Name Key Flexfields This column is a segment of the Key Flexfield:				
Position Flexfield, it is segment: Position				
Posd\$Position_Code Position Name Key Flexfields This column is a segment of the Key				
Flexfield: Position Flexfield, it is segment: Position Code				
Posd\$Position_Flexfield Position Name Key Flexfields This column is a concatenation of all				
segments in the Key Flexfield: Position Flexfield, the segments are: Position.Position				
Code.Future				
Previous_Last_Name Employee's Previous Last Name				
Primary_Flag Indicates If The Assignment Is Primary Flag column				
Probation_Period Length Of Probation Period				
Probation_Unit Person's Probation Unit				
Sal_Review_Period_Frequency Salary Review Period Frequency List of possible values :				
"Days", "Hours", "Months", "Weeks", "Years" Salary_Review_Period Length Of Time Between Salary Reviews				
Salary_Review_refibit Length of Time Detween Salary Reviews				
Supervisor_Full_Name Supervisor's Full Name (Last, Title First Middle)				
Supervisor_Last_Name Supervisor's Last Name (Surname)				
Supervisor_Number Supervisor's Employee Number				
Time_Normal_Finish Work Day Normal End Time				
Time_Normal_Start Work Day Normal Start Time				
Z\$\$Columns following this are table rowids with values having				
meaning only internal to Oracle. Use them only to join to the view specified by the column name				
Z\$HR_Emp_Asg_Details Join to Column - use it only to join to other views Z\$ columns. Interna				
Oracle rowid for table PER_ALL_ASSIGNMENTS_F.				







Sample - Help Questions

Noetix Views [*] HR_Emp_Asg_Details Examples
Here are typical questions people have about the data within the view HR_Emp_Asg_Details. Select a question to see a hint on how you can answer these questions using NoetixViews.
<u>Hint:</u> What are the details of each employee assignment for a given period? <u>Hint:</u> What is the year to date total of employees by job and by organization?





Sample Report - Steps

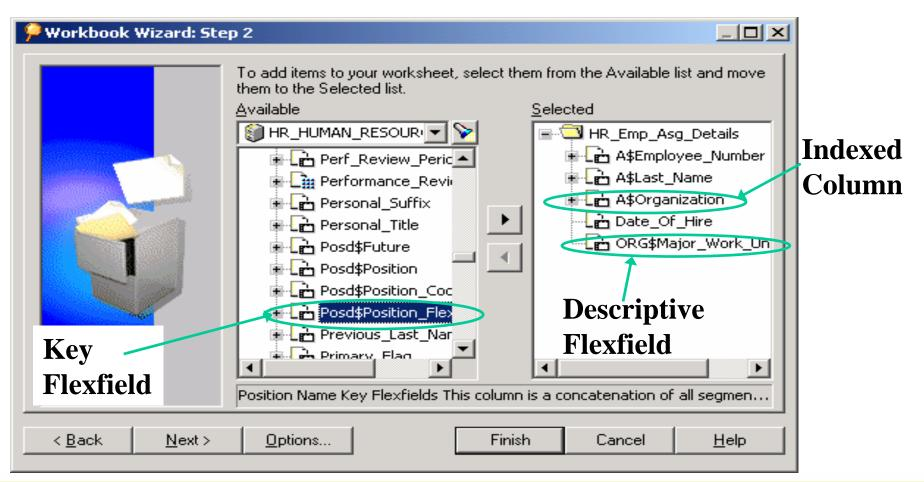
- Walk through a simple ad hoc report using NoetixViews with Discoverer
- Contrast against NRECA-defined View
- Illustrate Indexed Column, Descriptive Flexfield
- Building Condition using LOV







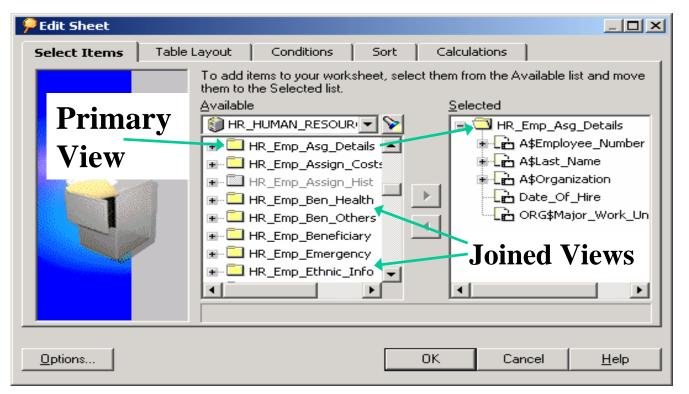
Report Steps – Choose Fields (**BI Discoverer Desktop**)







Report Steps – Table Joins



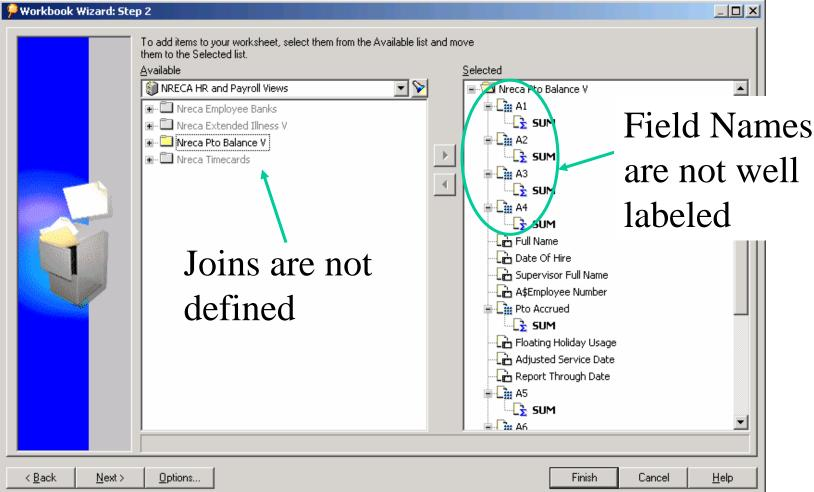
Joined Views are available after choosing fields from a primary view







View Contrast – NRECA defined









Report Steps – Build Condition

PNew Condition	n			<u>_ D ×</u>
Na <u>m</u> e:	"A\$Organization"	")		
	🔽 <u>G</u> enerate nar	me automatically		
Description:				
Location:	2			
- Formula				
Enter a single-q commas.		or select from the drop	list. Multiple value:	s must be separated with
Item	Condition	Value(s)	ļ	<u>A</u> dvanced >>
A\$Organizatio	on 💌 IN 💌	•		
		Select Multiple Va		
Match case		Create caicuiation		
I™ match <u>c</u> ase		Select Item		
		New Parameter		
		🔲 🧑 AES Contracts		<u>H</u> elp
		🔲 🖕 ASD A/R & Sele	ctRE	
/		🗆 💊 ASD Employee	Ronafit Succ	

Allows user to "check" the Organizations to include





Report Steps – Condition

Yalues	×
Select values:	ОК
🗹 🔹 gr acre	Cancel
🗹 🗢 GR Administration	
🗹 🧶 GR Advocacy Tools	<u>H</u> elp
🗹 🔮 GR Grassroots Advocacy	
🗹 🔮 GR Legislative Affairs	
🗹 🔮 GR Legislative Research	
🗹 🔮 GR Policy Information	
🗹 🔮 GR VP Office	Select <u>A</u> ll
🗹 🔍 GR Youth Programs 🚽	Select <u>N</u> one

Selected Values







Report Steps – Final Condition

🗭 Workbook Wizard: Ste	p 4			<u>- 🗆 ×</u>
	Define conditions to limit worksh to define a new condition. ✓iew Conditions for:) All Items R ACRE','GR Ad	•	fy. Click New
< <u>B</u> ack <u>N</u> ext >		Finish	Cancel	<u>H</u> elp





Report Steps - Sample Report

Oracle Discoverer - [Workbook1]					
👂 Eile 🛽 E	dit <u>V</u> iew <u>S</u> heet For <u>m</u> a	at <u>T</u> ools <u>G</u> raph <u>W</u>	indow <u>H</u> elp		
🔇 🖄		. 🗖 🗖 💋 🎉	● 3) 📊 🖂 24 %	↓ 11 🛛 🔀	
Tr Arial		▼ 10 ▼	B ở ∐ ■ ≡ ≡	1 P 🗳 ,	0°°0 F M. 6
	Employee Number	Last Name	Organization	Date Of Hire	Major Work Unit Code 📥
1	62		GR ACRE	01-SEP-1977	GR
2	1388		GR ACRE	19-FEB-2002	GR
3	640		GR ACRE	31-MAR-1995	GR
4	335		GR Administration	09-MAR-1992	GR
5	450		GR Administration	06-JAN-1986	GR
6	1292		GR Administration	21-MAY-2001	GR
7	1313		GR Administration	02-JUL-2001	GR
8	1309		GR Administration	18-JUN-2001	GR
9	529		GR Administration	11-MAY-1970	GR
10	564		GR Advocacy Tools	08-FEB-1973	GR
11	499		GR Advocacy Tools	30-MAY-2000	GR
12	1346		GR Advocacy Tools	04-SEP-2001	GR
13	608		GR Advocacy Tools	17-JUL-2000	GR 🚽
	Sheet 1				
					NUM ///





Choose Fields - BI Discoverer Plus

🔎 Workbook Wizard - Step 2 of 5: Select Items		×
To add items to your worksheet, select them from the Available list and Available Items Conditions Calculations List: PAYHR_PAYROLL PATH Date_Of_Hire Date_Of_Hire Date_Probation_End Date_Probation_End Date_Elig_Effective_End_Date Date PATH Elig_Effective_Start_Date PATH Employee_Full_Name	d move them to the Selected list. Selected Selected Absence_Hours SUM Accrual_Plan_Name Accrued_Hours SUM Accrued_Hours SUM As_Of_Date Date_Of_Hire Employee_Full_Name Berployee_Full_Name Reployment_Category Net_Entitlement SUM	
Image: Constraint of the second state of the second sta	Enployee_Number	Cancel







BI Discoverer Plus Report & Graph

2008 PTO Accrual Plan Hours, Absences & Entitleme ile <u>E</u> dit <u>V</u> iew F <u>o</u> rmat <u>T</u> ools <u>H</u> elp		
	😏 21 Kl "= 🏹 , 🗞 , 🦓 , 🦓 , 🖓 🔊 🖓	
Dialog 👻 11 💌 í 🖪 🐔 🖳 í 🧮	E = 🐻 🕸 I , 🥴 🖤 I 🖉 🏷 I 🔯 🍓 🛛 🛄 🗉 🖽 I	
wailable Items:	Page Items: Accrual Plan Name: <all> -</all>	
t = Σ % & V / 50 1		
	► Total Absence Hours ► Accrued Hours SUM ► Net Entitlemen	nt Hours
Items Conditions Calculations	1 4,780.60 123,849.18 15	1,650.97
List: 👔 PAYHR_PAYROLL 🚽 💊		-50
PAYHR Accruais		
A\$Accrual Element Name	160K	
B - B A\$As_Of_Date	151.7K	
B→ - C→ A\$Assignment_Number	140K	
🐵 - 🔓 A\$Employee_Full_Name		
⊕ - C ASEmployee_Last_Name	123.8K	
⊕ - C ASEmployee_Number		
🖶 - 🔂 A\$Social_Security_Number		
⊕-√Ciii Absence_Hours	100K	
🐵 - 🕞 Accrual_Category		
🐵 - 🕞 Accrual_Description	80K	
🕀 - 🕞 Accrual_Effective_End_Date		
🗣 - 🔂 Accrual_Effective_Start_Date 📃 👳	60K	
elected Items:		
₽ / 6/ 11 Ⅲ •		
	20K	
Absence_Hours SUM		
	4,781	
-V PTO Accrual Plans	Total Absence Hours Accrued Hours SUM Net Entitleme	nt Hours
- V "A\$As_of_Date" = '20-DEC-2008'		
∇ Current Employee Flag = Y'		





BI Discoverer Plus Report - Benefits

Ben Enrts.DIS - OracleBI Discoverer		_ 🗆 ×
<u>File E</u> dit <u>V</u> iew F <u>o</u> rmat <u>T</u> ools <u>H</u> e	alb	
🌘 💊 🔌 🍓 🖏	🗊 🗊 📶 í 🧐 í 24 👫 🖽	1 🍒 🗞 🖓 🗸 🦓
SansSerif 🔻 10 🔽 í B 🕏	u (🗐 🗄 🗏 🚺 🕸 (, ,	e 🧐 i 🙋 🐌 i 🖏 🥾
Available Items:	Page Items: <mark>Plan Type: Dental -</mark>	
	Life E	vent ⊫⊳ Open
Items Conditions Calculati	:	Employee Count
List: 🗊 BEN_BENE 🔻 🕅	<mark>:</mark> ▶ Plan	
BEN_Ptpnt_Enrollment	▶ Arl Dental	496.00
⊕-□ BEN_Ptpnt_Flex_Credit	▶ Decline Dental Coverage	67.00
	▶ Linc Dental	136.00
	600	<u> </u>
Selected Items:		
(≂ ∥ & 10 🖽 ◄)'	500	
🔁 🕒 Life_Event	400	
– – – – – – – – – – – – – – – – – – –	300	
Plan_Type	200	
- C2 Employee Count	100	
-V" "A\$As_Of_Date" = '01-JAN	O Arl Dental Decline Denta	I Coverage Linc Dental
└── V Life_Event_Status = 'Proce		·
	Sheet 1 Sheet 2	





Report Summary

- Ad-Hoc reports are easy to build and views/joins with NoetixViews are robust
- Views have same structure and are very consistent in naming columns between views
- Discoverer + NoetixViews is an effective solution for end-users that know the structure of the Oracle HR application







- Expectation that all HR staff would become proficient users was unrealistic
- Reality is few "super-users"
 - Most users modify and/or run pre-built reports
 - A few that never use the tools on their own







- Not everything works as we might have expected
 - Found that with smaller Application Lookups/lists of values, changes to the value sets did not always get picked up by NoetixViews without regenerating







- NoetixViews provided an excellent base for us to create custom views
 - Add columns to views, create additional joins, etc.
 - Maintain similar naming conventions and structures
 - Have an IT resource certified by Noetix to customize views
 - Customization must be done correctly to retain ease of maintenance







- Upgrading from Discoverer 4.x desktop to BI Discoverer 10g posed some challenges
 - Report Conversion
 - Report "database" between versions was not available
 - Reports we could not convert because they were "MIA" had to be rebuilt in some cases
 - Resistance to change
 - Casual-user training





Summary

- HR would not have the same level of data access had we chosen to build our own views or custom reports within the Oracle Application
- Solution of Discoverer with NoetixViews was fast and efficient in providing the information we needed when it was critical
- Continue to expand and build upon this solution as we have added HR modules







Summary

- HR is able to produce ad hoc and standard reports as needed and is essentially selfreliant
- Discoverer with NoetixViews is comprehensive and flexible enough for our HR reporting needs









Questions?



