



Final Acceptance Test (FAT) An Approach to Business Acceptance

Jesse J. Gerdes Emerson







- The Method is <u>Not</u> Agile
- Is a Business Test
- Designed to Reduce Risk
- Exposes Design to "Real World" Activity







- Risk Reduction
 - Demonstration that the Business is Ready
 - Policy/Process/Documentation
 - Training Effectiveness
 - Conversions
 - Data Quality
 - Required Time Frames

No Miracles







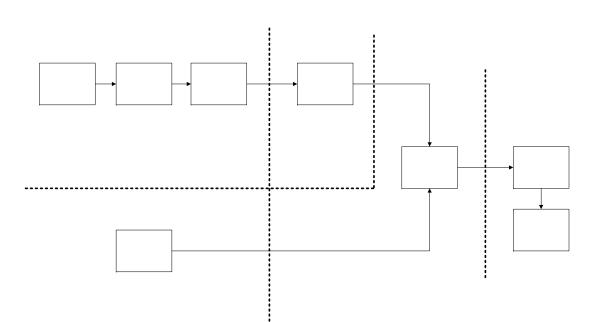


- Three Cycles of Testing
 - Increasing Volume of Data
 - Increasing Business Involvement
 - Same Process Each Time







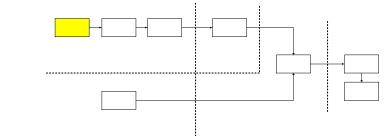


home of the OAUG KNOWledge Factory





Production System



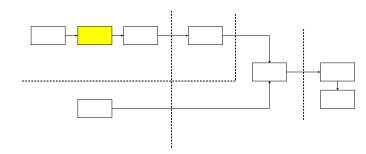
- All Inputs to Conversion
- Conversion/Transaction Validation Reports
- Synchronized Business Cut Off Point
- Source of Transaction Collection







Conversion



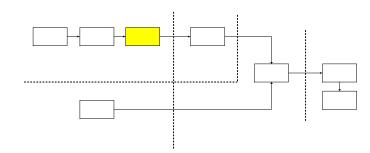
- Processes to Transform Data to New System
- Conversion Validation Results
- Data Error Reports







Manual Data



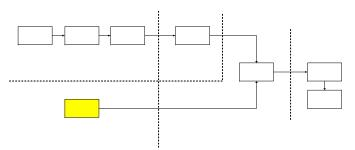
- Data Added by Non-Conversion process
 - Manually
 - Spreadsheet upload
 - Errors that kick out of Conversion







Collect Transactions



- Collect All Legacy Transactions
- Compare to New Business Process
- Gap Analysis
 - Create Transactions for Missing
 - Additional Data Elements

Must Keep Track of Changes







Batch Runs Day 0

- Processes to Initialize New System
 - ASCP Run
 - Open Periods
 - Beginning of Day Interfaces







Day 1 Transaction Entry

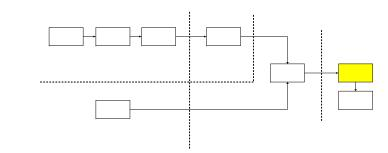
- Enter Transactions Captured from Legacy
 - Utilize New Business Process
 - Entry by Business Resources
 - Track Issues







Batch Runs



- Jobs to Process Transactions (if necessary)
- Report Output to Validate Transaction Input
- Compare to Legacy Report
- Identify Differences and Reasons

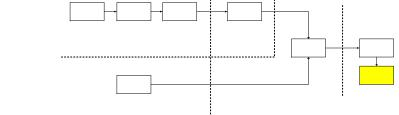
Some Processes May Require More Than One Day







Wrap-up Meeting



- Report Results
- List of Issues
- Assessment







FAT Cycle 3 – Engage the Business

- Follow Process
- Transaction Input by Actual Users
 - Significant Percentage of User Base
 - All Transactions
 - Standard Training Completed Prior to Test







FAT Cycle 3 – Engage the Business

- Users at Locations Using Actual Equipment
- SME's Guidance Only
- Help Desk Process in Place
- Results Input to Go/No-Go Meeting







FAT Cycle 2 – Exercise the System

- Follow FAT Process
- Transaction Input by SME's
 - All Transactions
 - Training Completed Prior to Test
 - Full Validation







FAT Cycle 2 – Exercise the System

- Utilize Collected Business Documents
- Transactions Entered at One Site

Most Issues Found Here









FAT Cycle 1- Prove the Test

- Follow FAT Process
- Transaction Input by Core Team
 - Small Sample of Transactions
 - Validation Generally "Sniff Test"





FAT Cycle 1- Prove the Test

- Utilize Collected Business Documents

 Collect All Documents Practice for Later
- Test of the Technical Environment

Demonstrate a Valid Test









- Demonstration of Test Results Real World
- Business Demonstration of Readiness
- Roadmap to Implementation
- Basis for Implementation Decision

FAT 3 Like First Day of Production



