



Oracle Approvals Management (AME) drives email approvals of Invoice images

Julie Peters, Equinix, Inc. Carin Chase, IT Convergence, Inc.







Agenda

- Goals of this Session
- Solution Overview
 - Business Pain Points & Improvement Opportunity
 - New Business Process Requirements
 - Business Process Solution
- The 9 Steps to Configure the Solution
 - Payables Options enabled
 - Workflow Modification
 - AME Rules Configuration
- Results: Business Benefits Attained





Goals of this Session

- Learn about a solution that uses email as the primary interface to approve Payables Invoice
- Review the steps to enable the viewing of the Invoice image sent from Oracle for approvals
- Learn tips and techniques to configure the solution using AME and Workflow integration





Solution Overview

- Equinix implemented an automated process to approve transactions via email that originated in Oracle Payables
- An email is delivered with an approval request along with the Invoice image stored in the Applications
- Oracle's Workflow and AME functions apply rules to determine the right approver for Invoice
- The user directly approves via email by viewing the Invoice image and responding accordingly
- The response is sent and updated within Payables for the specific invoice status





Business Process Pain Points – Invoice Approvals

- Manually intensive, paper based process
 - Non-scalable
- Invoice loss in transit
- Cost incurred for physical mailing of invoices
 - both ways
- Manual accrual at month-end





Business Process Improvement Opportunity - Invoice Approvals

- Manual process steps prior to solution
 - Original Invoices sent to Sites for approval
 - Site lead disperses the paper invoices
 - Site lead collects and sends to Accounts Payables
 - Accounts Payables releases the holds off the invoice
 - Invoice is paid







New Business Requirements for Invoice Approvals...

- Route invoices for approval after invoice validation and all invoice holds are resolved
- Send email to the Approver with the invoice image as an attachment
- System should determine Approvers based on business rules
- Approver should be able to approve, reject the invoice from email. Logging into Oracle workflow user screens not required





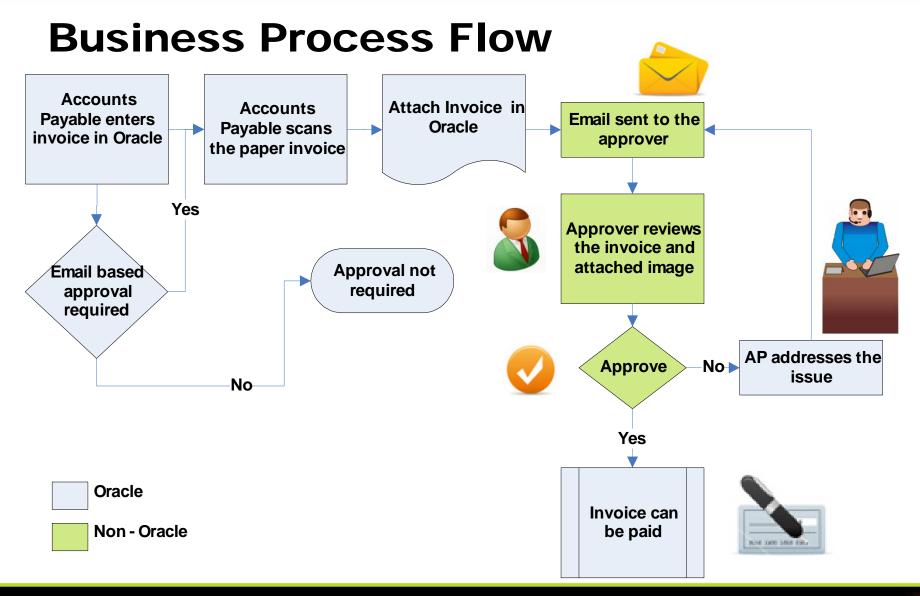
New Business Requirements for Invoice Approvals

- Invoice approval not required for 3-way match cases (Currently requiring approvals until Receiving is enabled)
- Specific vendors are exempt from invoice approval
- Specific invoice types (e.g. Expense Reports) are exempt from invoice approval
- AP Analyst should be able to specify the approver name on the invoice for non PO Match invoices
- For PO match invoices, system should route to requester on the PO distribution line
- For Real Estate PO match invoices, a different approval flow is required





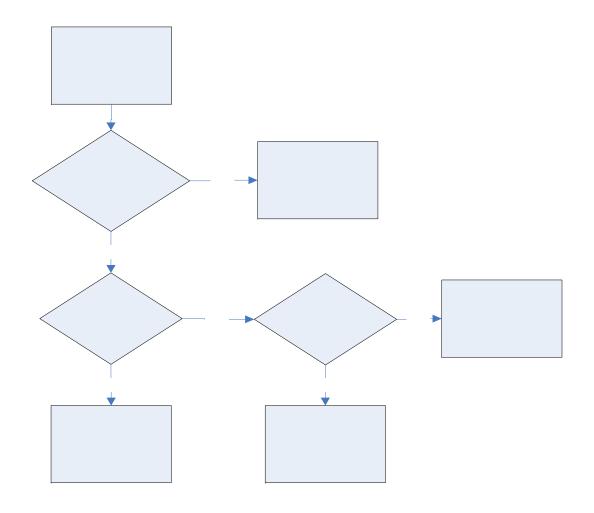








Process Flow to determine AME Rules







Payables Application Setup

Step 1: Define Custom profile Option for debugging purposes

Application User Profile Name	Payables EQX: APINV Set Del	ayables QX: APINV Set Debug Workflow ON							
Description	Enable/Disable deb	ug mode fo	r AP Invoice approva	al workflows					
Hierarchy Type	Security			-					
	Site Application Responsibility Server Server+Responsibility Organization User	Visible Visible	Updatable	Start 24-0CT-2007 End User Access ✓ Visible ✓ Updatable					
SQL="select look into :profile_optio from fnd_lookups where lookup_typ	l for the Profile Option's up_code, meaning \"' n_value, :visible_opt e = 'YES_NO''' bug Workflow ON\"("	Set debug V ion_value							





Step 2: Fix Oracle Bugs and Apply Patches

- Clean up duplicate rows in oracle
 - Delete from wf_event_subscriptions where wf_process_name = 'APINV_M' and owner_tag='AP'
- Application of requisite patches
 - Patch4551936 11i.AP.O
 - 5948386
 - 5985780





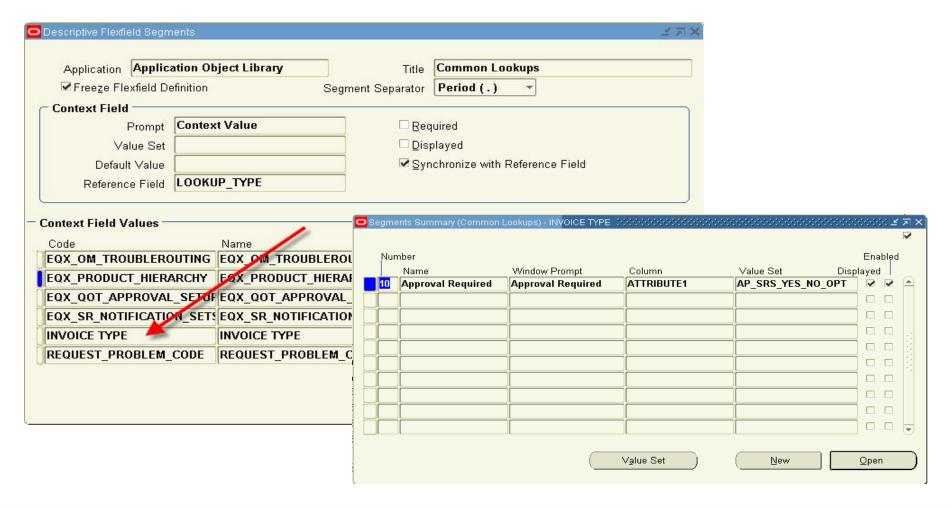
Step 3: Setup Payables Options

ounting M	Trans	. Payme	Curre	Supplier	Invoice	Match	Interest	Expen	Payment
☑ Allow Adju ☑ Recalcula	ce Approv alidation I ustments te Schedu ally Creat		es	-	☑ Allow C	n Date as In Online Valid Document C	ation		
GL Date Ba ○ Invoice Da ● System D ○ Goods Re ○ Goods Re	te ate ceived / Ir	nvoice Date (<u>J</u>) System Date		Se	yment Ten ttlement D	-	ounts wher	n Matching	





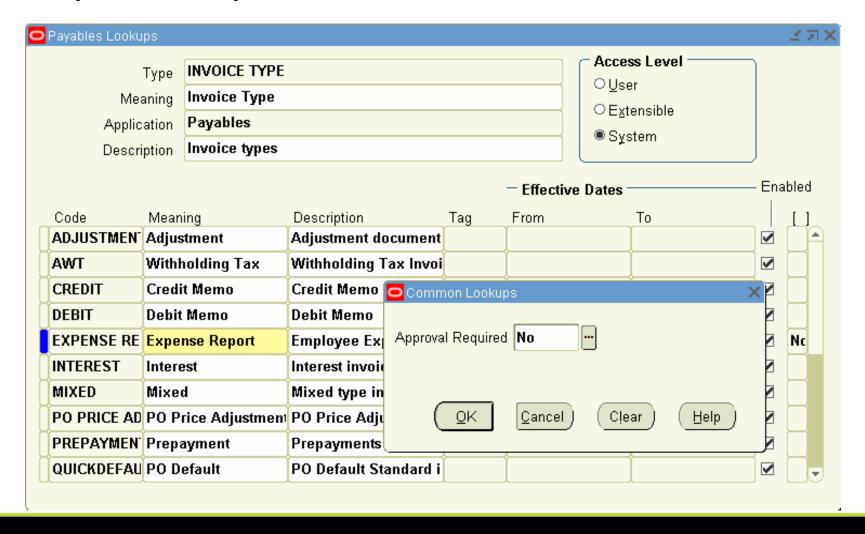
Step 4: Setup descriptive flexfield for Invoice Type







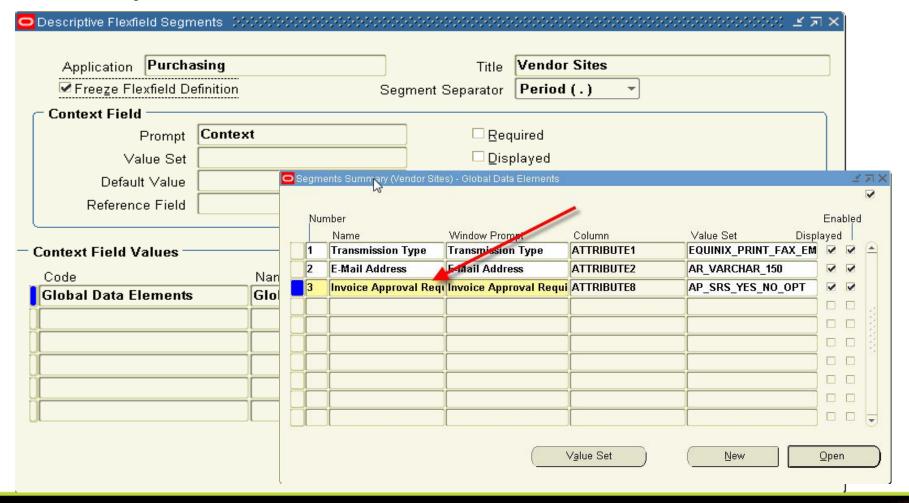
Example of Step 4







Step 5: Setup descriptive flexfield for Vendor Sites Exemptions







Step 6: Setup value set for Invoice Approver (prevents preparer to enter their own name)

■ Value Sets (FFFFFFFFFFFFFFFFFFFFFFFFFFFFFFFFFFFF						(RESE <u>본</u> 제 X	
↓ Value Set Name	EQX_AP_US_P	ERSON		(U <u>s</u> ages	\supset		
Description					_		
List Type	List of Values	○ Validation Table Information Table Application	Human Resour		Tahle Name per p	people_f ppf, per_per	rson types p
← Format Validation			☐ <u>A</u> llow Parent \		rabio riamo (ii.		
Format Type	Char	Table Column	Name		Туре	Size	
	□ <u>N</u> umbers Only	Value	ppf.full_name		Char	▼ 55	
	□ <u>U</u> ppercase On	Meaning ID	ppf.person_id		Number	▼ [15	
	🔲 Right-justify ar						
Min Value		٧	Where/Order By	WHERE ppf.busines: :\$PROFILES\$.per_b			
Value Validation —	Table	Add		user_id = :\$PROFILI AND ppt.person_typ	not in (select employee_ ES\$.USER_ID) ne_id = ppf.person_type rson_type in ('EMP','EMP	_id +0	
					Test		





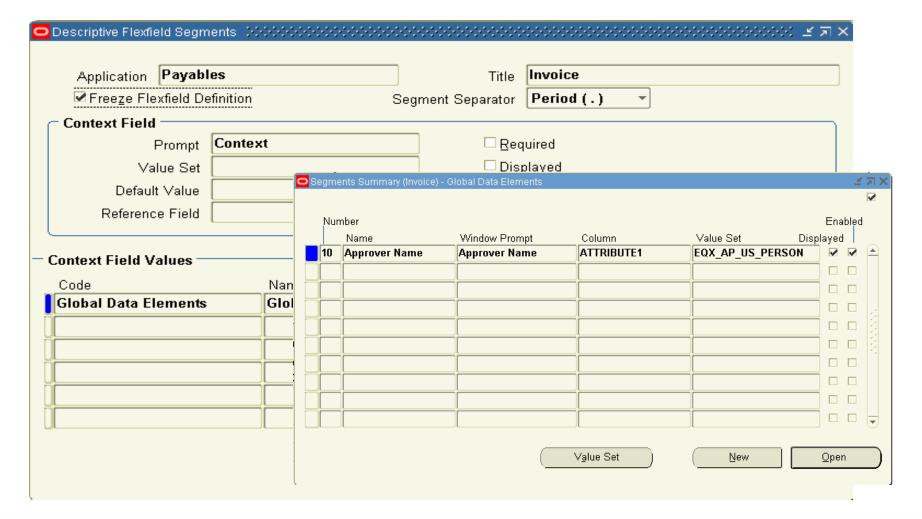
Step 7: Setup descriptive flexfield for Invoice Approver at Invoice Header

Descriptive Flexfield Segm	ents (XXXX)	0-0-0-0-	00000000000	.00000000000000		. 2000000000000000000000000000000000000	≝ ज्ञ ×े
Application Payabl	es			Title	Invoice		
✓ Freeze Flexfield De			Seg	ment Separator	Period (.)		
Context Field							
Prompt	Context			□Req	uired		
Value Set		_			olaved		
Default Value		□ Seg	gments Summary (Inv	/oice) - Global Data Elem	ents		≝ ⊼ X ✓
Reference Field		,	Number				Enabled
			Name	Window Prom	pt Column	Value Set Di	isplayed
— Context Field Values —		_ 1	O Approver Nam			EQX_AP_US_PERSON	
Code	Na						
Global Data Elements							
		- - -					
UL							
					Value Set	New	<u>O</u> pen
		*					





Step 8: Setup value set for Real Estate Approver

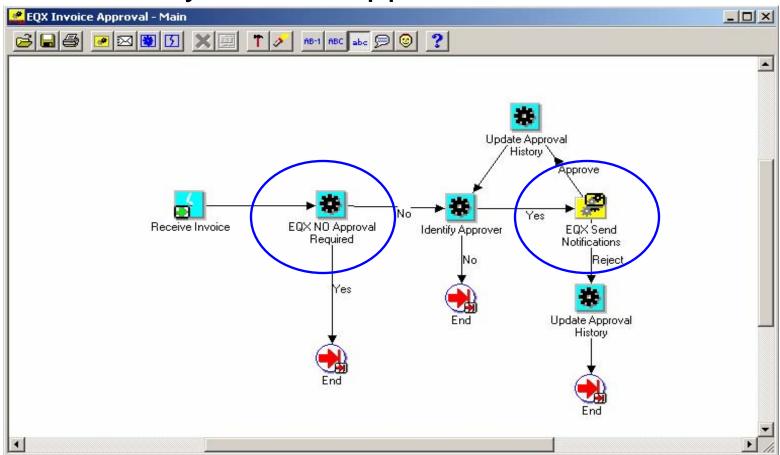






Workflow Modification

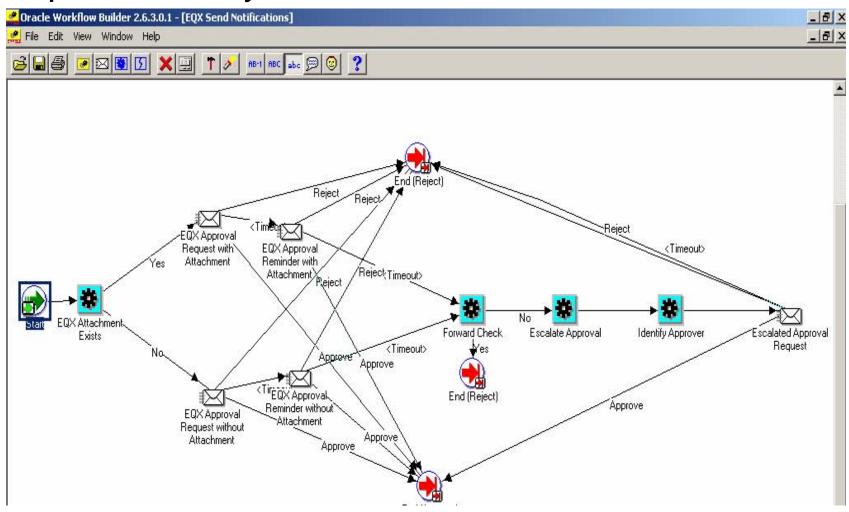
Step 9.1: Modify Invoice Approval Workflow...







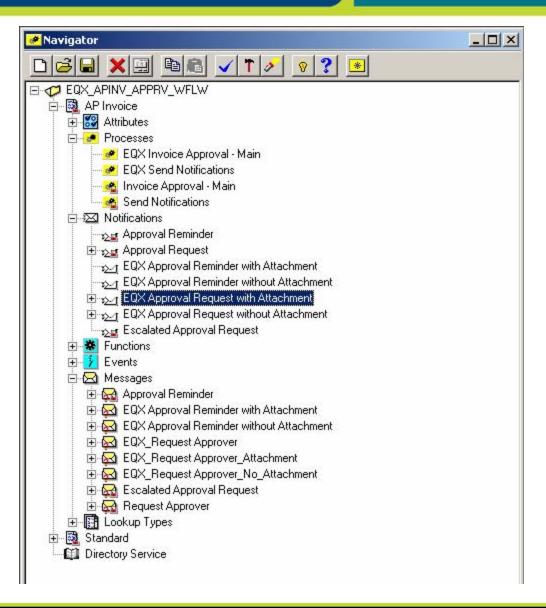
Step 9.2: Modify Send Notification Workflow...







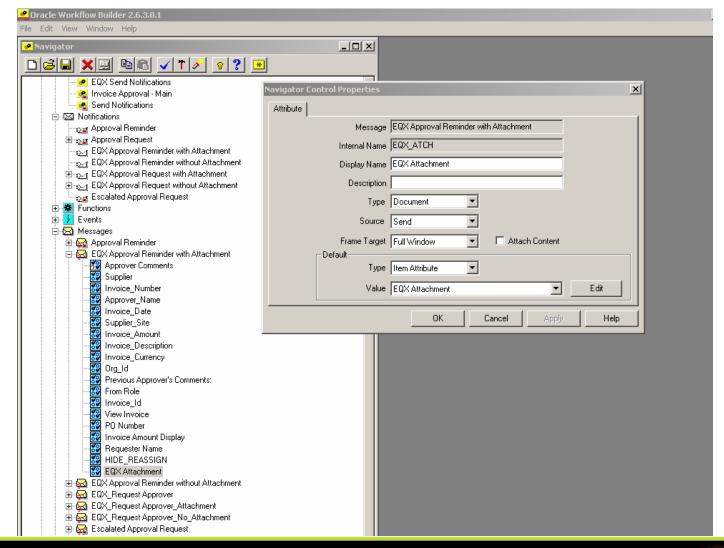
Step 9.3: View List of Workflow Modifications







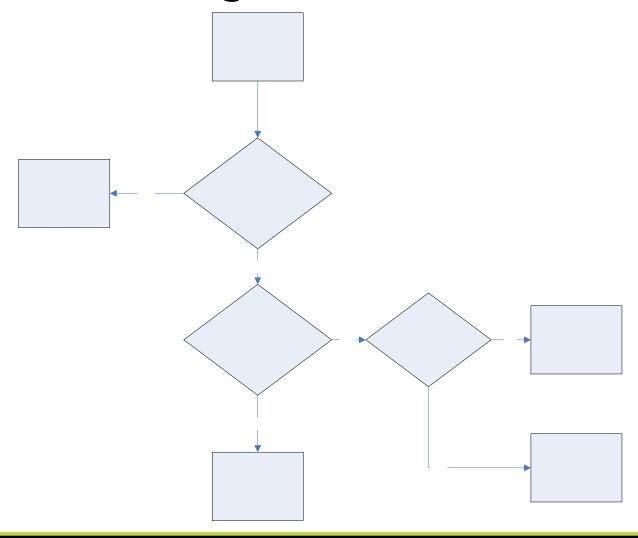
Step 9.4: Key Feature - Add Attribute of Document Type







AME Rules Configuration Definition







AME Rules Configuration

- The option to enable a "Pre-Approver" is implemented using pipelined functions and requires the following changes:
 - Leverage the descriptive flex on HR Table holding the People information
 - Create a data structure to create a list object
 - Create a package procedure to generate the list of approvers





AME Rules Configuration Setups

Create Attributes

- New attributes with dynamic usage type is created with SQL
- Create: AME Application Administrator -> Approvals >Payables Invoice Approval -> Attributes

Create Conditions

Create: AME Application Administrator -> Approvals -> Payables Invoice Approval -> Conditions

Create Approver Group

Create: AME Application Administrator -> Approvals -> Payables Invoice Approval -> Groups

Create AME Rules

Create: AME Application Administrator -> Approvals -> Payables Invoice Approval -> Rules







Results: Business Benefits Attained

- Saves Time
 - Streamlines the business process with automated invoice routing
 - Saves time by reducing manual steps to obtain timely approvals
 - Provides an automated flexible solution to the business users
 - Enables the capability to automate month-end accruals
- Reduces Costs
 - Prevents loss of invoices in transit
 - Reduces Invoice mailing cost
- Improves Accuracy
 - Eliminates manual spreadsheets to track routed invoice approvals
 - Enables an audit trail available in the system for business review
 - Sends outlook email notifications to the managers and approvers with attachment and prompts them to take appropriate action







Appendix





Create Attributes:

- New attributes with dynamic usage type is created with SQL queries as below.

Item Class	Name	Attribute	Description	Static	Usage
		Туре		Usage	
Header Item	IS_APINVOIC	Number	Is AP Invoice	No	select
	E_PO_MATCH		matched to a PO		EQX_AP_AME_PKG.eqx_is_po_m
					atch(:transactionId) from dual
Header Item	IS_APINVOIC	Number	Is AP Invoice	No	select
	E_REAL_EST		matched to a		EQX_AP_AME_PKG.eqx_is_real_
	ATE_PO		Real Estate PO		estate_po(:transactionId) from dual





Create Conditions:

Create: AME Application Administrator ->
 Approvals -> Payables Invoice Approval ->
 Conditions

Condition	Item Class	Condition attribute	Lower Limit	Upper	Lower Limit	Upper Limit
Туре				Limit	Include	Include
Ordinary	Header	IS_APINVOICE_P		0	N	Y
		O_MATCH				
Ordinary	Header	IS_APINVOICE_P	1		Y	И
		O_MATCH				
Ordinary	Header	IS_APINVOICE_R		0	N	Y
		EAL_ESTATE_PO				
Ordinary	Header	IS_APINVOICE_R	1		Y	И
		EAL_ESTATE_PO				





Create Approver Group:

Create: AME Application Administrator ->
 Approvals -> Payables Invoice Approval ->
 Groups

Name	Description	Order Number	Voting Regime	Active List	Query
EQX_APINV_INV_HDR_GROUP	EQX_APINV_INV_HDR_GROUP	Unique, 25	Serial	Dynami c	SELECT column_value from table (cast(EQX_AP_AME_PKG.GET_INV _HDR_APPROVER(:transactionId) as eqx_apinv_aprvrs_list))
EQX_APINV_REQUESTER_GROUP	EQX_APINV_REQUESTER_MGR_ GROUP	Unique, 26	Serial	Dynami c	SELECT column_value from table (cast(EQX_AP_AME_PKG.GET_REQ UESTER(:transactionId) as eqx_apinv_aprvrs_list())
EQX_APINV_REAL_ESTATE_GROUP	EQX_APINV_REAL_ESTATE_GRO UP	Unique, 27	Serial	Dynami c	SELECT cohumn_value from table (cast(EQX_AP_AME_PKG.GET_REA L_ESTATE_APPROVER as eqx_apinv_aprvrs_list))





Create AME Rules:

 Create: AME Application Administrator -> Approvals -> Payables Invoice Approval -> Rules

SI No	Header List-Creation Rules	Lifespan	Category
1	EQX_APINV_GET_INV_HDR_APPRVR Rule Key: EQX_APINV_GET_INV_HDR_APPRVR Conditions: 1. IS_APINVOICE_PO_MATCH <= 0 Actions: 1. approval-group chain of authority: Require approval from EQX_APINV_INV_HDR_GROUP	24-OCT-2007 onward	action
2	EQX_APINV_GET_REQUESTER Rule Key: EQX_APINV_GET_REQUESTER Conditions: 1. 1 <= IS_APINVOICE_PO_MATCH 2. IS_APINVOICE_REAL_ESTATE_PO <= 0 Actions: 1. approval-group chain of authority: Require approval from EQX_APINV_REQUESTER_GROUP	24-OCT-2007 onward	action
3	EQX_APINV_GET_REAL_ESTATE_APPROVER Rule Key: EQX_APINV_GET_REAL_ESTATE_APPROVER Conditions: 1. 1 <= IS_APINVOICE_PO_MATCH 2. 1 <= IS_APINVOICE_REAL_ESTATE_PO Actions: 1. approval-group chain of authority: Require approval from EQX_APINV_REAL_ESTATE_GROUP	24-OCT-2007 onward	action